SIEMENS 7714



Photo Resistive Flame Detectors

QRB1... QRB3...

Photo resistive detectors for use with Siemens burner controls, for the supervision of oil flames in the visible light spectrum.

The QRB... are used primarily in connection with oil burner controls in intermittent operation.

The QRB... and this Data Sheet are intended for use by OEMs which integrate the flame detectors in their products.

Use

The QRB... are designed for the supervision of yellow-burning oil flames in connection with burner controls type LAL..., LME7..., LMO..., LMV... and LOA... They are suited for frontal or lateral (90°) illumination.

The maximum spectral sensitivity of the QRB... is about 600 nm, thus giving full consideration to the maximum level of visible light radiation of yellow-burning oil flames. Since the QRB... also acquires certain parts of the radiation spectrum of other light sources (boiler room lighting, solar radiation, etc.), the standard regulations regarding safety in connection with extraneous light still apply.



To avoid injury to persons, damage to property or the environment, the following warning notes must be observed!

Do not open, interfere with or modify the flame detector!

- All activities (mounting, installation and service work, etc.) must be performed by qualified staff
- Before making any wiring changes in the connection area, completely isolate the
 plant from mains supply (all-polar disconnection). Ensure that the plant cannot be
 inadvertently switched on again and that it is indeed dead. If not observed, there is
 a risk of electric shock hazard
- Ensure protection against electric shock hazard by providing adequate protection for the connection terminals
- Each time work has been carried out (mounting, installation, service work, etc.), check to ensure that wiring is in an orderly state and make the safety checks as described in «Commissioning notes»
- Fall or shock can adversely affect the safety functions. Such detectors must not be put into operation even if they do not exhibit any damage

Mounting notes

• Ensure that the relevant national safety regulations are complied with

Installation notes

 Always run the detector cable separate from other cables, especially from the highvoltage ignition cable, while observing the greatest possible distance

It is important to achieve practically disturbance- and loss-free signal transmission:

- Never run the detector cable together with other cables
 - Line capacitance reduces the magnitude of the flame signal
 - Use a separate cable
- Observe the permissible length of the detector cables (refer to «Technical data»)

Commissioning notes

- The intensity of the radiation of light on site is checked by measuring the detector current
- For information about the measuring circuit and the minimum detector current values required, refer to the Data Sheet of the relevant type of burner control

Standards and certificates

Only in connection with burner control



Conformity to EEC directives

- Electromagnetic compatibility EMC (immunity)

2004/108/EG



ISO 9001: 2000 Certificate 00739



ISO 14001: 2004 Certificate 38233

Service notes

 When cleaning the detector, never use burner cleansing spray. Always use a clean and dry cloth exclusive

Mechanical design

General

Compact photo resistive flame detector with infused 2-wire thermoplastic cable.

The detector is available with normal sensitivity, high sensitivity, or selected higher

sensitivity, with or without flange and clamp or soft plastic plug (refer to «Type sum-

mary»).

QRB1...A

Flame detector without soft plastic plug.

This type of detector is fitted with the help of a flange.

A guide groove in the securing flange and a cam on the detector clamp ensure vibration-free mounting and make certain that the photo resistive flame detector is always

correctly sited towards the flame.

QRB1...B

Flame detector with soft plastic plug.

For mounting this type of detector on the burner, all that is required is a hole with a lateral groove (refer to «Dimensions»).

The sealing and securing ribs of the soft plastic plug hold the detector firmly in the hole. The guide spring guarantees correct alignment of the photo resistive flame detector with the flame.

Accessories QRB1...

- Small flange, 21 mm spacing, plastic version
- Large flange, 36 mm spacing, plastic version
- Clamp, plastic version

QRB3...

The detector is supplied with a metal protective tube having an external diameter of 17 mm.

This type of detector is always secured with a flange and a clamp (refer to «Accessories QRB3...»).

Accessories QRB3...

- Flange, metal version
- Clamp, metal version

QRB1...

1) These types of flame detectors are not available for order in all countries!

Type reference 1)		ensitivity sing col			±				End o	f cable			sories uded)
	Normal / black	High / red	High, selected / blue	Casing length "g" (mm)	Visible cable length "I" (cm)	Stripped length "m" (mm)	Plug	Strain relief AGK	Plug AGK	Ferrule	Skinning	Small flange <mark>and</mark> clamp	Large flange <mark>and</mark> clamp
QRB1A-A020B40A	х			50	20	40				х	х		
QRB1A-A020B40A2	Х			50	20	40				х	х		х
QRB1A-A033B40B	х			50	33	40	х			х	х		
QRB1A-A035B40A	Х			50	35	40				Х	Х		
QRB1A-A035B40A1	Х			50	35	40				Х	Х	Х	
QRB1A-A048B70B	Х			50	48	70	Х			х	х		
QRB1A-A050B40A	х			50	50	40				х	х		
QRB1A-A050B40A1	х			50	50	40				х	х	х	
QRB1A-A050B40A2	х			50	50	40				х	х		х
QRB1A-A050B70A	Х			50	50	70				Х	Х		
QRB1A-A050B70A1	Х			50	50	70				х	х	Х	
QRB1A-A050B70A2	Х			50	50	70				х	х		х
QRB1A-A068B70B	Х			50	68	70	Х			х	х		
QRB1A-A070B70A	Х			50	70	70				х	х		
QRB1A-A070B70A1	х			50	70	70				х	х	х	
QRB1A-A070B70A2	х			50	70	70				х	х		х
QRB1A-A070B70B	х			50	70	70	х			х	х		
QRB1A-A080B70A	х			50	80	70				х	х		
QRB1A-A148B70B	х			50	148	70	Х			х	х		
QRB1A-A150B70A	х			50	150	70				Х	Х		
QRB1A-A150B70A1	X			50	150	70				х	х	Х	
QRB1A-A150B70A2	X			50	150	70				Х	Х		х
QRB1A-B027A25A	X			65	27	25							
QRB1A-B030A25A	×			65	30	25				_	_		
QRB1A-B036A25A	x			65	36	25							
QRB1A-B080B70A	x		-	65	80	70				х	х		
QRB1B-A014U25B		х		50	14	25	х		53.0		Х		
QRB1B-A017A25B		x		50	17	25	X						
QRB1B-A018B40B		X		50	18	40	X			Х	Х		
QRB1B-A033B40B		x		50	33	40	x			х	х		
QRB1B-A035B40A		x		50	35	40				х	х		
QRB1B-A035B40A1		X		50	35	40				x	x	X	
QRB1B-A042B20B		X		50	42	20	х			x	x		
QRB1B-A048B40B		X		50	48	40	X			x	x		
QRB1B-A048B40B		X		50	48	70	X			x	x		
QRB1B-A050B40A		X		50	50	40				x	x		
QRB1B-A050B40A				50	50	70				x	x		
QRB1B-A050B70A1		X		50	50	70				x	x	х	
QRB1B-A050B70A2		X		50	50	70				x	x		х
ALO DE LOS PORTONES		^		50	50	70			L	^	^		^

QRB1...

1) These types of flame detectors are not available for order in all countries!

Type reference 1)		ensitivity							End o	f cable			sories uded)
	Normal / black	High / red	ls High, selected / blue	Casing length "g" (mm)	Visible cable length "I" (cm)	Stripped length "m" (mm)	Plug	Strain relief AGK	Plug AGK	Ferrule	Skinning	Small flange and clamp	Large flange <mark>and</mark>
QRB1B-A068B70B		Х		50	68	70	Х			х	Х		
QRB1B-A070B40A1		х		50	70	40				х		х	
QRB1B-A070B70A		х		50	70	70				х			
QRB1B-A070B70A1		х		50	70	70				х		х	
QRB1B-A070B70A2		Х		50	70	70				х			х
QRB1B-A070B70B		Х		50	70	70	Х			х			
QRB1B-A148B70B		Х		50	148	70	Х			х			
QRB1B-B014W70B		Х		65	14	70	Х	68	56.38				
QRB1B-B028W70B		х		65	28	70	х	68	56.38				
QRB1B-B030A25A		×		65	30	25	_	_		_		_	
QRB1B-B035B40A		х		65	35	40				х			
QRB1B-B036A25A		X		<mark>65</mark>	<mark>36</mark>	<mark>25</mark>							-
QRB1B-C036B40A		х		105	36	40				х			
QRB1B-C048A40B		х		105	48	40	Х						
QRB1B-C060B40A		Х		105	60	40				х			
QRB1B-D025B40B		Х		137	25	40	Х			х			
QRB1B-D042B20B		Х		137	42	20	Х			х			
QRB1C-A050B40A		-	Х	50	50	40				х			
QRB1C-B030A25A			Х	65	30	25							
QRB1C-B080B70A			Х	65	80	70				х			

Accessories QRB1... (version without plug)

	Item	Part number ¹)
600	Small flange, 21 mm spacing	4 241 1462 0
	Large flange, 36 mm spacing	4 241 1600 0
O	Clamp	4 186 1096 0

1) To be specified when ordering individual items

QRB3...

Type reference	Flange	Clamp	Feature	Sensitivity
QRB3	Without	Without	Protective tube	Normal
QRB3(1)	With	With	Protective tube	Normal
QRB3S	Without	Without	Protective tube	High
QRB3S(1)	With	With	Protective tube	High

Accessories QRB3...

	Item	Part number 1)
O	Flange	4 286 1490 0
	Clamp	4 186 8806 0

1) To be specified when ordering individual items

Ordering

When ordering, please give type reference according to «Type summary». QRB1... with plug is always to be ordered without flange and clamp, and vice versa.

Example

QRB1A-A035B40A

Sensitivity: Normal

Casing length: 50 mm Visible cable length: 35 cm

Stripped length: 40 mm

End of cable: With ferrule

Without plug

Accessories: Without flange and clamp

QRB1A-A035B40A1 As above, but with:

Accessories: Small flange and clamp included

Technical data

General detector data	Degree of protection	IP40			
	Mounting position	Optional			
	Detector cable (only QRB1)	Stranded copper wire 2 x 0.75 mm ² Jacket 5.1 mm dia., PVC Cable length according to «Type summary»			
	Weight				
	 QRB1 (depending on type) 	Approx. 2035 g			
	- QRB3 (without cable)	Approx. 35 g			

Environmental conditions

Storage	DIN EN60721-3-1
Climatic conditions	Class 1K3
Mechanical conditions	Class 1M2
Temperature range	-20+60 °C
Humidity	<95 % r.h.
Transport	DIN EN60 721-3-2
Climatic conditions	Class 2K2
Mechanical conditions	Class 2M2
Temperature range	-20+60 °C
Humidity	<95 % r.h.
Operation	DIN EN60 721-3-3
Climatic conditions	Class 3K5
Mechanical conditions	Class 2M2
Temperature range	-20+60 °C
Humidity	<95 % r.h.



Condensation, formation of ice and ingress of water are not permitted!

Function

Supervision of light radiation of oil flames in the visible range of the light spectrum. The light-sensitive element is a photo resistor whose electrical dark resistance lies in the $M\Omega$ range.

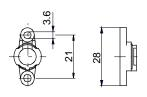
As the intensity of light increases, the electrical resistance drops to the $k\Omega$ range and is evaluated by the burner control for generating the flame signal.

In contrast to RAR... photocell detectors, glowing firebrick in the combustion chamber can be detected.

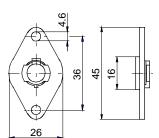
Dimensions in mm

QRB1...





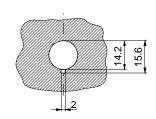
Large flange 4 241 1600 0



Clamp

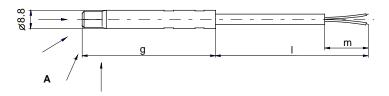
4 186 1096 0

Mounting hole at burner chassis

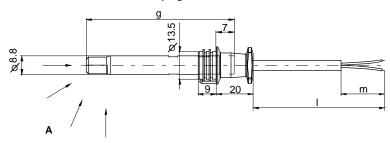


7714m04e/1107

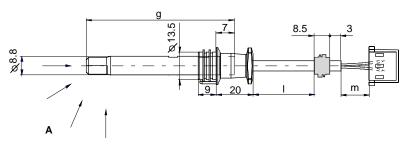
QRB1...A without plug

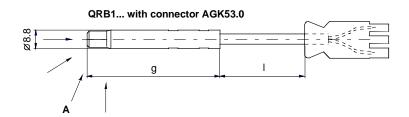


QRB1...B with plug



QRB1...W... with connector AGK56.38 and strain relief AGK68...





Dimensions in mm

QRB3...

